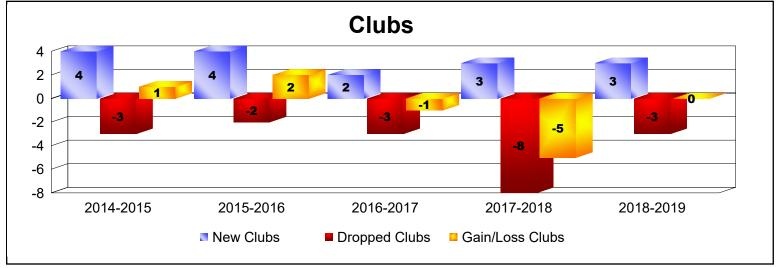
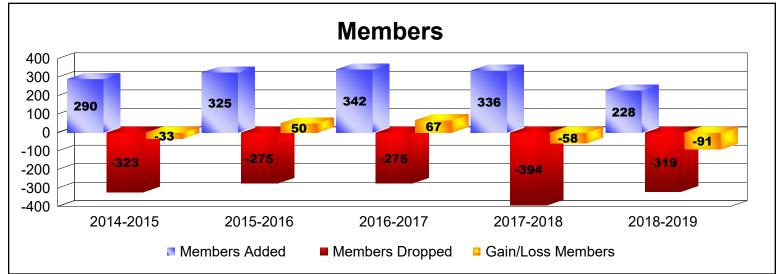
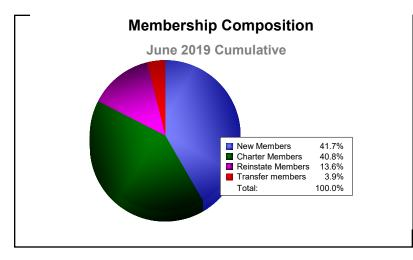
District B 2

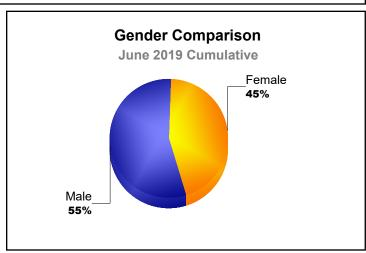
As of June 2019 Cumulative

Year	New Clubs	Dropped Clubs	Gain/ Loss Clubs	New Members	Charter Members	Reinstate Members	Transfer Members	Total Member Added	Total Members Dropped	Gain/ Loss Members
2014-2015	4	-3	1	188	92	4	6	290	-323	-33
2015-2016	4	-2	2	208	107	7	3	325	-275	50
2016-2017	2	-3	-1	266	62	10	4	342	-275	67
2017-2018	3	-8	-5	205	86	25	20	336	-394	-58
2018-2019	3	-3	0	95	93	31	9	228	-319	-91
Average	3	-4	-1	192	88	15	8	304	-317	-13









MBR0065 Page 1 of 1 10/23/2019 1:29:24PM